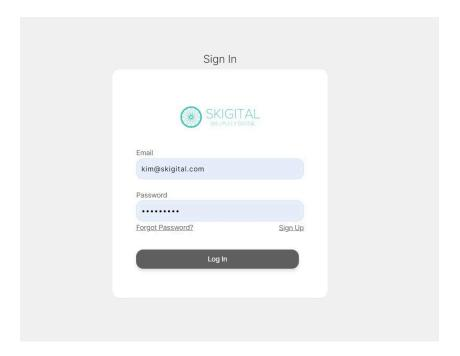
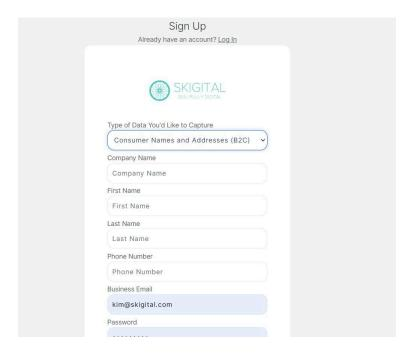
How to Sign Up for Skigital Leads Free Trial (14 Days)

*Before signing up for your free trial, we highly recommend granting the Skigital team access to your website or providing the contact information of your web developer. This will ensure that we can promptly place the pixel on your site, allowing you to maximize the benefits of your 14-day trial.

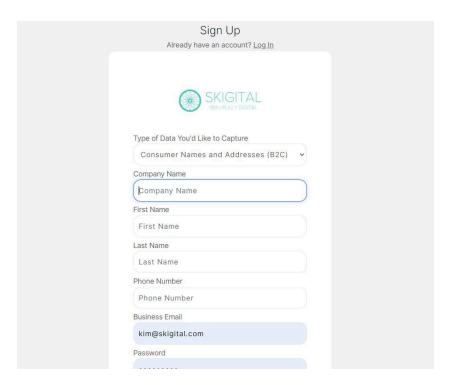
- 1. Navigate to login.skigital-leads.com
- 2. Click "Sign Up."



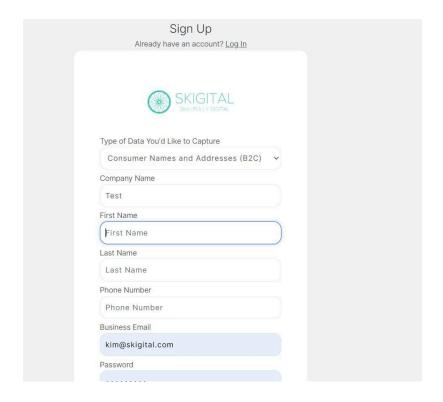
3. Select the "B2C" or "B2B" option.



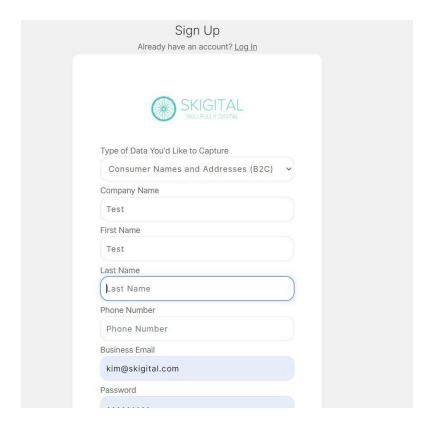
4. Click the "Company Name" field.



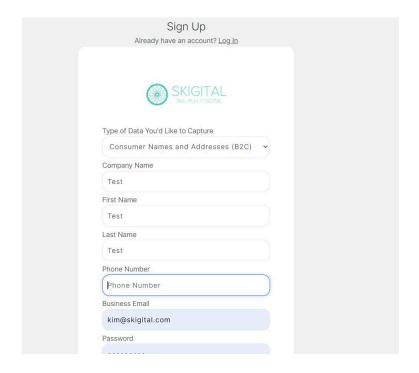
5. Click the "First Name" field.



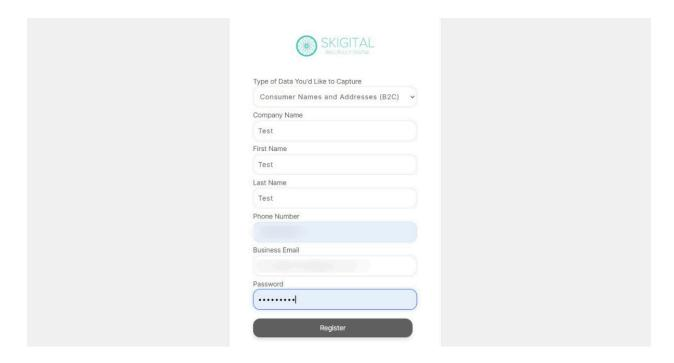
6. Click the "Last Name" field.



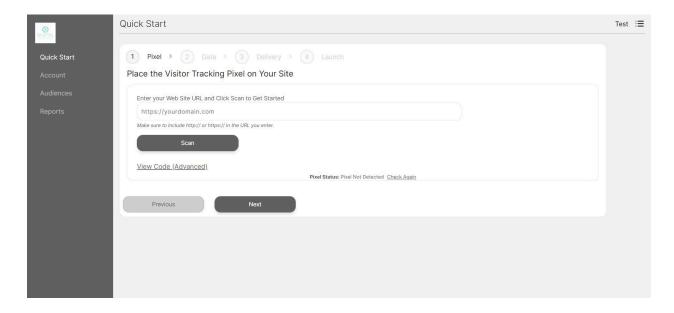
7. Click the "Phone Number" field.



9. Click the "Password" field.



- 10. Click "Register"
- 11. Your 14-day trial account has been created. Skigital will take it from here.



After the Skigital team installs the pixel on your site and launches the campaign, lead collection will begin.